

1.6X1.25mm BI-COLOR SMD CHIP LED LAMP

Part Number: KPTB-1612ESGC

High Efficiency Red Super Bright Green

Features

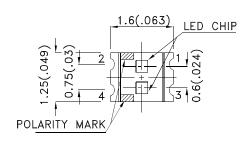
- 1.6mmx1.25mm SMT LED, 0.65mm thickness.
- Bi-color,low power consumption.
- Wide viewing angle.
- Ideal for backlight and indicator.
- Various colors and lens types available.
- Package: 2000pcs / reel.
- Moisture sensitivity level : level 3.
- RoHS compliant.

Description

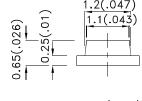
The High Efficiency Red source color devices are made with Gallium Arsenide Phosphide on Gallium Phosphide Orange Light Emitting Diode.

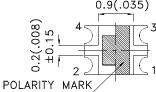
The Super Bright Green source color devices are made with Gallium Phosphide Green Light Emitting Diode.

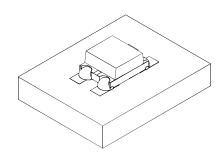
Package Dimensions



$$\begin{array}{c|c}
E \\
2 & \longrightarrow 1 \\
& SG \\
4 & \longrightarrow 3
\end{array}$$







Notes:

- 1. All dimensions are in millimeters (inches).
 2. Tolerance is ±0.2(0.008") unless otherwise noted.
- 3. The specifications, characteristics and technical data described in the datasheet are subject to change without prior notice.
- 4. The device has a single mounting surface. The device must be mounted according to the specifications.





SPEC NO: DSAA5999 APPROVED: WYNEC

REV NO: V.16 CHECKED: Allen Liu DATE: APR/23/2010 **DRAWN: SHANW**

PAGE: 1 OF 6 ERP: 1203002009

Selection Guide

Part No.	Dice	Lens Type	lv (mcd) [2] @ 20mA		Viewing Angle [1]
			Min.	Тур.	201/2
KPTB-1612ESGC	High Efficiency Red (GaAsP/GaP)	WATER CLEAR	4	15	120°
	Super Bright Green (GaP)	WATER CLEAR	4	15	

- Notes:
 1. θ1/2 is the angle from optical centerline where the luminous intensity is 1/2 of the optical peak value.
 2. Luminous intensity/ luminous Flux: +/-15%.

Electrical / Optical Characteristics at TA=25°C

Symbol	Parameter	Device	Тур.	Max.	Units	Test Conditions
λpeak	Peak Wavelength	High Efficiency Red Super Bright Green	627 565		nm	I==20mA
λD [1]	Dominant Wavelength	High Efficiency Red Super Bright Green	625 568		nm	I==20mA
Δλ1/2	Spectral Line Half-width	High Efficiency Red Super Bright Green	45 30		nm	I==20mA
С	Capacitance	High Efficiency Red Super Bright Green	15 15		pF	VF=0V;f=1MHz
VF [2]	Forward Voltage	High Efficiency Red Super Bright Green	2 2.2	2.5 2.5	V	I==20mA
lR	Reverse Current	High Efficiency Red Super Bright Green		10 10	uA	V _R = 5V

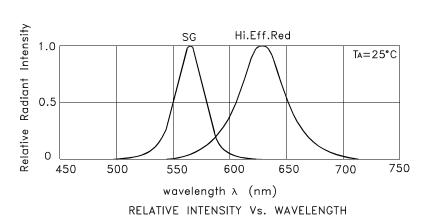
- 1.Wavelength: +/-1nm.
- 2. Forward Voltage: +/-0.1V.

Absolute Maximum Ratings at TA=25°C

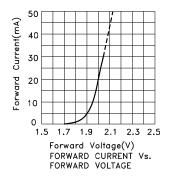
A to o tate maximum rating out 171 20 0								
Parameter	High Efficiency Red	Super Bright Green	Units					
Power dissipation	75	62.5	mW					
DC Forward Current	30	25	mA					
Peak Forward Current [1]	160	140	mA					
Reverse Voltage		V						
Operating Temperature	-40°C To +85°C							
Storage Temperature	-40°C To +85°C							

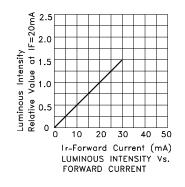
Note: 1. 1/10 Duty Cycle, 0.1ms Pulse Width.

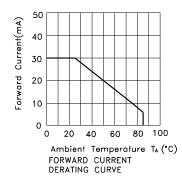
SPEC NO: DSAA5999 **REV NO: V.16** DATE: APR/23/2010 PAGE: 2 OF 6 APPROVED: WYNEC **CHECKED: Allen Liu DRAWN: SHANW** ERP: 1203002009

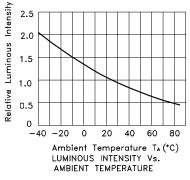


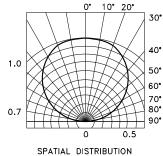
KPTB-1612ESGC High Efficiency Red







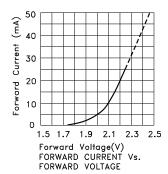


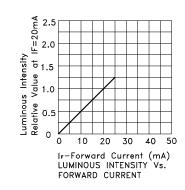


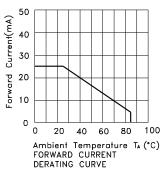
 SPEC NO: DSAA5999
 REV NO: V.16
 DATE: APR/23/2010
 PAGE: 3 OF 6

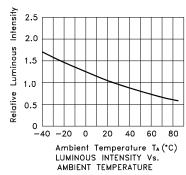
 APPROVED: WYNEC
 CHECKED: Allen Liu
 DRAWN: SHANW
 ERP: 1203002009

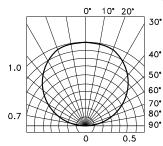
Super Bright Green











SPATIAL DISTRIBUTION

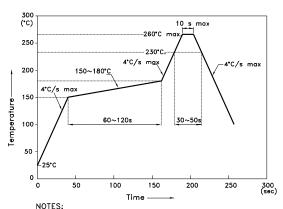
 SPEC NO: DSAA5999
 REV NO: V.16
 DATE: APR/23/2010
 PAGE: 4 OF 6

 APPROVED: WYNEC
 CHECKED: Allen Liu
 DRAWN: SHANW
 ERP: 1203002009

KPTB-1612ESGC

Reflow soldering is recommended and the soldering profile is shown below. Other soldering methods are not recommended as they might cause damage to the product.

Reflow Soldering Profile For Lead-free SMT Process.



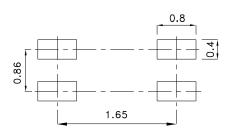
- NOTES:

 1.We recommend the reflow temperature 245°C(+/-5°C). The maximum soldering temperature should be limited to 260°C.

 2.Don't cause stress to the epoxy resin while it is exposed to high temperature.
- to high temperature.

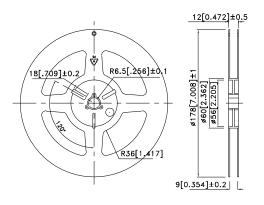
 3.Number of reflow process shall be 2 times or less.

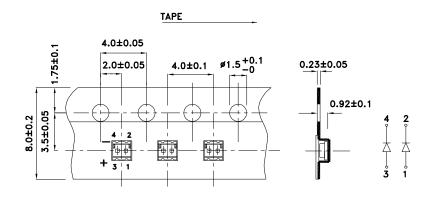
Recommended Soldering Pattern (Units: mm; Tolerance: ± 0.1)



Tape Dimensions (Units : mm)

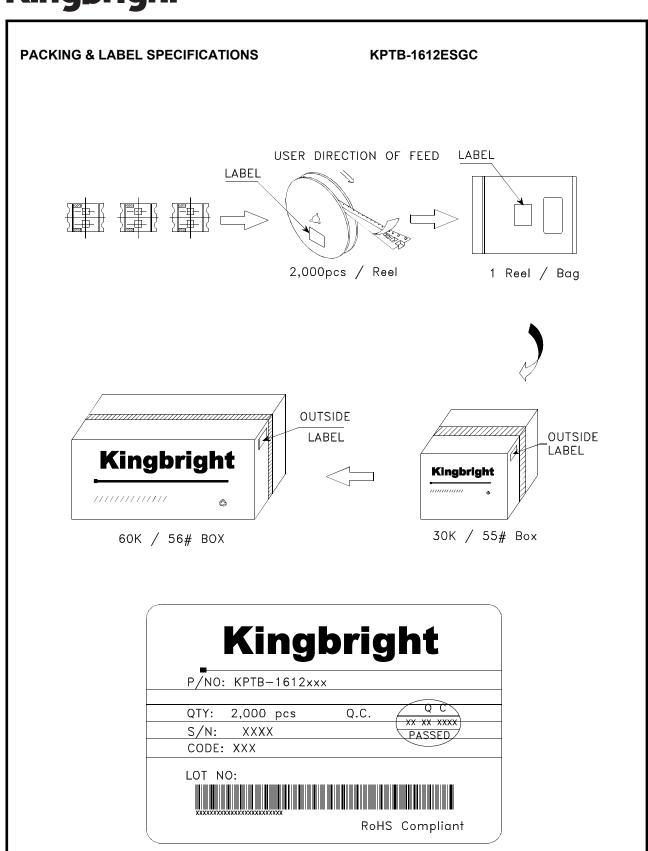
Reel Dimension





 SPEC NO: DSAA5999
 REV NO: V.16
 DATE: APR/23/2010
 PAGE: 5 OF 6

 APPROVED: WYNEC
 CHECKED: Allen Liu
 DRAWN: SHANW
 ERP: 1203002009



SPEC NO: DSAA5999 APPROVED: WYNEC REV NO: V.16 CHECKED: Allen Liu DATE: APR/23/2010 DRAWN: SHANW PAGE: 6 OF 6 ERP: 1203002009